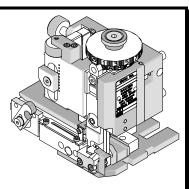


FEATURES

## Mini-Mac Applicator Specification Sheet Order No. 63891-6100



- Directly adapts to most automatic wire processing machines
- Applicator designed to industry standard mounting and shut height 135.80mm (5.346")
- Quick set-up time; plus the crimp height, track and feed adjustments can be set without removing the applicator from the press
- Fine adjustment allows users to achieve target with little effort by adjusting in increments of .015mm (.0006") for conductor crimp height and .063mm (.0025") for insulation height
- Independent adjustment rings allow users to quickly adjust the conductor or insulation crimp height without affecting each other.

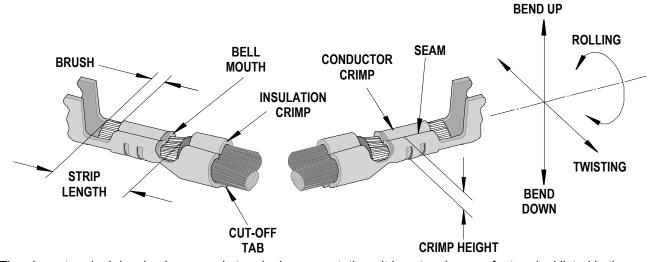
### SCOPE

Products: Sabre™ Female Flat Blade Crimp Terminal, 14-16 AWG.

Terminal Series No.	Terminal Order No.	Wi	re Size	Insulation	Diameter	Strip Length	
Terminal Series NO.		AWG	mm²	mm	ln.	mm	ln.
43374	43374-1001	14-16	2.00-1.30	3.05-4.57	.120180	3.96-5.54	.156218
		18 (2)	0.80 (2)	2.80 (2)	.110 (2)	3.96-5.54	.156218
43375	43375-1001	14-16	2.00-1.30	3.05-4.57	.120180	3.96-5.54	.156218
		18 (2)	0.80 (2)	2.80 (2)	.110 (2)	3.96-5.54	.156218
This Applicator provides a standard 4.80mm wide insulation crimp.							

For special narrow insulation crimp when using 6313, 43275, and 41644-24 housings, use 63891-7000 applicator.

# **DEFINITION OF TERMS**



The above terminal drawing is a generic terminal representation. It is not an image of a terminal listed in the scope.

### **CRIMP SPECIFICATIONS**

Terminal Series No.	Bell n	nouth	Cut-off Tab	Maximum	<b>Conductor Brush</b>	
Terminal Series No.	mm	ln.	mm	ln.	mm	In.
43374	0.20-0.50	.008020	0.20	.008	0.50	.020
43375	0.20-0.50	.008020	0.20	.008	0.50	.020

	Bend up Bend down		Twist Roll		Punch Width (Ref)				Seam
Terminal Series No.					Conductor		Insulation		
Degree		De	gree	mm	In	mm	In	Seam shall not be open	
43374	3	3	4	8	2.50	.098	4.80	.189	and no wire allowed out
43375	3	3	4	8	2.50	.098	4.80	.189	of the crimping area

After crimping, the conductor profile should measure the following.

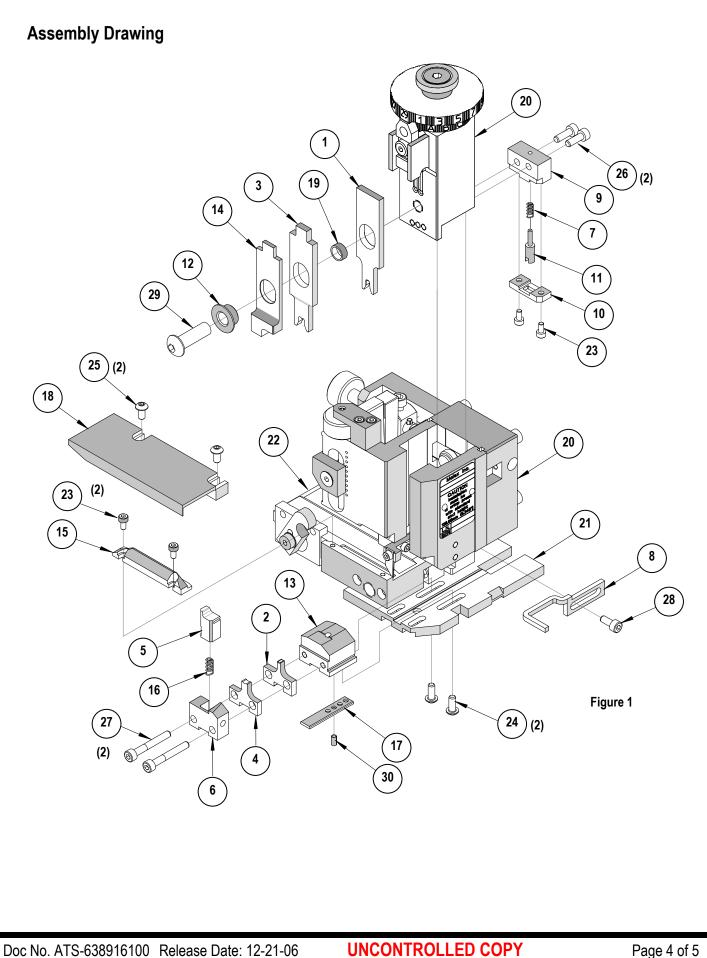
Terminal Series No.	Wire	e Size		uctor Height	Pull Force Minimum		
	AWG	mm <sup>2</sup>	mm	In.	Ν	Lb.	
	14	2.00	1.65-1.75	.065069	222.4	50.0	
43374	16	1.30	1.47-1.57	.058062	133.4	30.0	
	18 (2)	0.80 (2)	1.47-1.57	.058062	88.9	20	
	14	2.00	1.65-1.75	.065069	222.4	50.0	
43375	16	1.30	1.47-1.57	.058062	133.4	30.0	
	18 (2)	0.80 (2)	1.47-1.57	.058062	88.9	20	

Pull Force should be measured with no influence from the insulation crimp.

The above specifications are guidelines to an optimum crimp.

# PARTS LIST

Mini-Mac Applicator 63891-6100									
ltem	Order No	Quantity							
	Perishable Tooling								
	63891-6170	63891-6170	Tool Kit (All "Y" Items)	REF					
1	11-18-5418	60843A106	Conductor Punch	1 Y					
2	63445-2562	63445-2562	Conductor Anvil	1 Y					
3	11-18-5422	60843A108	Insulation Punch	1 Y					
4	63445-4808	63445-4808	Insulation Anvil	1 Y					
5	63443-0002	63443-0002	Front Cut-Off Plunger	1 Y					
6	63443-0012	63443-0012	Cut-off Plunger Retainer	1 Y					
		Other Com	ponents						
7	11-18-5007	60800D114	Hold Down Plunger Spring	1					
8	11-18-5115	60805A119	Wire Stop/Stripper	1					
9	11-18-5410	60832A141	Hold Down Block	1					
10	11-18-5411	60832A142	Spring Retainer	1					
11	11-18-5412	60832A143	Hold Down Plunger	1					
12	11-18-5416	60842A115	Tooling Washer	1					
13	11-18-5420	60843A111	Anvil Mount	1					
14	11-18-5421	60843A114	Plunger Striker	1					
15	11-18-5442	60843A123	Front Cover	1					
16	11-24-1067	4996-4	Cut-off Plunger Spring	1					
17	63443-0021	63443-0021	Lower Tooling Key	1					
18	63443-6125	63443-6125	Rear Cover	1					
19	63803-5105	63803-5105	Conductor Bushing	1					
Frame									
20	63801-3201	63801-3201	Тор	1					
21	63801-3282	63801-3282	Base	1					
22	63801-6550	63801-6550	Track	1					
	Hardware								
23	N/A	N/A	M3 by 6 Long SHCS	4**					
24	N/A	N/A	M4 by 10 Long BHCS	2**					
25	N/A	N/A	M4 by 12 Long BHCS	2**					
26	N/A	N/A	M4 by 12 Long SHCS	2**					
27	N/A	N/A	M4 by 25 Long SHCS	2**					
28	N/A	N/A	M5 by 10 Long SHCS	1**					
29	N/A	N/A	M8 by 20 Long BHCS	1**					
30	N/A	N/A	3MM by 6 Long Roll Pin	1**					
** Available from an industrial supply company such as MSC (1-800-645-7270).									



### NOTES

- 1. Molex recommends an extra perishable tooling kit be maintained at your facility.
- 2. Verify tooling alignment by manually cycling the press and applicator before crimping under power. Check that all screws are tight.
- 3. Slugs, terminals, dirt, and oil should be kept clear of work area.
- 4. Wear safety glasses at all times.
- 5. For recommended maintenance refer to the Mini-Mac Manual.

**CAUTION**: This applicator should only be used in a press with a shut height of 135.80 mm (5.346"). Tooling damage could result at a lower setting

**CAUTION**: To prevent injury, never operate this applicator without the guards supplied with the press or wire-processing machine in place. Reference the press or wire processing manufacturer's instruction manual.

**CAUTION**: Molex crimp specifications are valid only when used with Molex terminals, applicators and tooling.

### **Contact Information**

For more information on Molex application tooling please contact Molex at 1-800-786-6539.

http://www.molex.com